



# Datasheet

# Xitanium LED drivers – linear LV isolated FO Xitanium 36W 0.3-1A 54V 230V

# Offering flexibility and differentiation opportunities

Xitanium LED drivers are designed to operate LED solutions for general lighting application such as linear lighting for office and industry applications. Flexibility and differentiation possibilities in luminaire design is assured thanks to application-oriented operating windows. High reliability underpinned by 5 year warranty is enhanced by specific features that protect the connected LED module, e.g reduced ripple current and thermal derating. Most drivers feature central DC operation.

#### Benefits

- Flexibility and differentiation
  opportunities
- Freedom of interchangeability by addressing market standards
- Assurance of camera and scanner friendly performance
- Flicker- and noise free dimming
- "One-stop shop" for OEMs

#### Features

- Application oriented operating windows
- · LEDset3 addressing the new interface
- standard for LED modules and LED drivers
- 'real 21mm' height
- Low ripple output current (4%)
- Amplitude modulation (AM) dimming of
- Touch & DALI LED drivers
- Complete portfolio offering:
- Power ratings: 17W, 36W, 75W, 110W and 150W
- isolated and non-isolated drivers
- DALI programmable
- DALI, 1-10V dimmable
- fixed output versions
- Industry extreme (iXt) versions available

#### Application

• office, industry and retail

# Electrical input data

Specification item	Value	Unit	Condition
Nominal input voltage	220240	V <sub>ac</sub>	performance range
Nominal input frequency	5060	Hz	
Nominal input current	0.2	A	@230V @ full load
Input voltage	230	V <sub>ac</sub>	
Nominal input power	41	W	@230V @ full load
Power factor	>= 0.9		@ full load. See graph.
Total harmonic distortion	<= 20	%	@ full load. See graph.
fficiency	88	%	@230V @ full load
ominal input voltage DC	186250	V <sub>dc</sub>	
Iominal input current DC	0.18	A	Input voltage 230 V <sub>dc</sub> , full load
nput voltage AC	202254	Vac	Operational range
nput frequency AC	47.563	Hz	Maximum permissible range
nput voltage DC	168275	V <sub>dc</sub>	Maximum permissible range

# Electrical output data

Specification item	Value	Unit	Condition
Regulation method	Constant Current		
Output voltage	2754	V <sub>dc</sub>	
Output voltage max.	60	V	Peak voltage at open load
Output current	0.31	A	Full output current setting
Output current tolerance	± 5	%	
Output current ripple LF	<= 4	%	Ripple = peak / average
Output current ripple HF	<= 15	%	
Output power	1137	w	Full output

# Electrical data controls input

Specification item	Value	Unit	Condition
Control method	Fixed		

# Logistical data

Specification item	Value
Product name	Xitanium 36W 0.3-1A 54V 230V
Order code	871869646887600
Logistic code 12NC	9290 009 58706
EAN3	8718696468883
Pieces per box	24

# Wiring & Connections


Specification item	Value	Unit	Condition
Input wire cross-section	0.51.5	mm <sup>2</sup>	WAGO744, solid wire
	1620	AWG	WAGO744, solid wire
Input wire strip length	89	mm	
Output wire cross-section	0.51.5	mm <sup>2</sup>	WAGO744, solid wire
	1620	AWG	WAGO744, solid wire
Output wire strip length	89	mm	
Maximum cable length	4000	mm	Total length of wiring including LED module, one way
7 6 5 4 N Ø 2 L Ø 1	LED-driver	1 IDC 2 IDC 3 PGND 4 PGND 5 NC 6 7 LEDset 3 SGND	

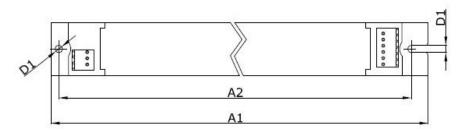
#### Insulation

Insulation	input	output	LEDset
input		Re-inforced	Re-inforced
output	Re-inforced		Basic
LEDset	Re-inforced	Basic	

# Dimensions and weight

Specification item	Value	Unit	Condition
Length (A1)	360	mm	
Width (B1)	30	mm	
Height (C1)	21	mm	
Fixing hole diameter (D1)	4.1	mm	
Fixing hole distance (A2)	350	mm	
Weight	250	gram	





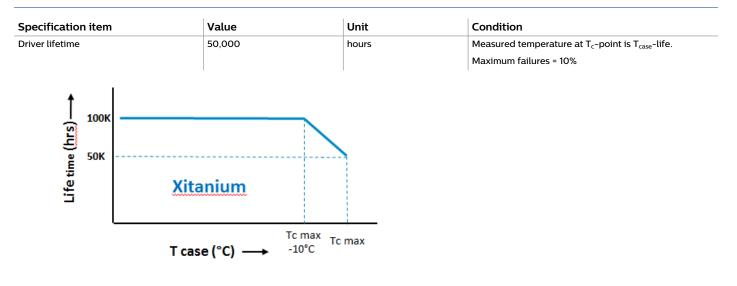
#### Operational temperatures and humidity

Specification item	Value	Unit	Condition
Ambient temperature	-20+50	°C	
Tcase-max	75	°C	Maximum temperature measured at T <sub>c</sub> -point
Tcase-life	75	°C	Measured at T <sub>c</sub> -point
Maximum housing temperature	110	°C	In case of a failure
Relative humidity	1090	%	Non-condensing

# Storage temperature and humidity

Specification item	Value	Unit	Condition
Ambient temperature	-25+85	°C	
Relative humidity	595	%	Non-condensing

#### Lifetime



#### **Programmable features**

Specification item	Value	Remark	Condition
Set output current (AOC)	LEDset	See Design-in guide.	Default output current: <= 300 mA
LED module temperature derating (MTP)	No		
Constant Lumen Over Lifetime (CLO)	No		
DC emergency dimming (DCemDIM)	No		
Corridor mode	No		
Energy metering	No		
Diagnostics	No		

#### Features

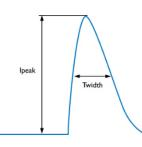
Specification item	Value	Remark	Condition
Open load protection	Yes		Automatic recovering
Short circuit protection	Yes		Automatic recovering
Over power protection	Yes		Automatic recovering
Hot wiring	No		
Suitable for fixtures with protection class	I and II		per IEC60598

# Certificates and standards

Specification item	Value
Approval marks	CE / ENEC
Ingress Protection classification	20

#### Inrush current

Specification item	Value	Unit	Condition
Inrush current I <sub>peak</sub>	13	A	Input voltage 230V
Inrush current T <sub>width</sub>	270	μs	Input voltage 230V, measured at 50% $I_{peak}$
Drivers / MCB 16A type B	<= 24	pcs	



МСВ	Rating	Relative number of LED drivers
В	10A	63%
В	13A	81%
В	16A	100% (stated in datasheet)
В	20A	125%
в	25A	156%
c	10A	104%
2	13A	135%
2	16A	170%
C	20A	208%
2	25A	260%

#### Driver touch current

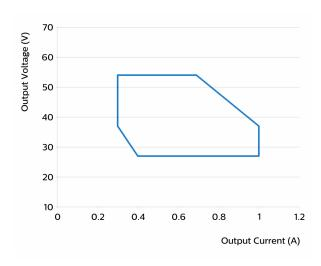
Specification item	Value	Unit	Condition
Typical touch current	0.3	mA peak	Acc. IEC61347-1. LED module contribution not included

# Surge immunity

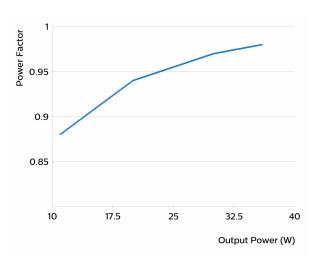
Specification item	Value	Unit	Condition
Mains surge immunity (diff. mode)	1	kV	Acc. IEC61000-4-5. 2 Ohm, 1.2/50us, 8/20us
Mains surge immunity (comm. mode)	2	kV	Acc. IEC61000-4-5. 12 Ohm, 1.2/50us, 8/20us

# Graphs

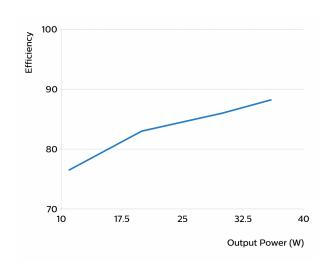
#### Operating window



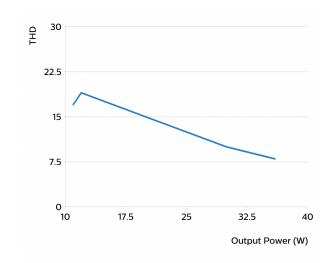
#### Power factor versus output power



# Efficiency versus output power



6/7





©2015 Koninklijke Philips Electronics N.V.

All rights reserved. Reproduction in whole or in part is prohibited without the prior written consent of the copyright owner. The information presented in this document does not form part of any quotation or contract, is believed to be accurate and reliable and may be changed without notice. No liability will be accepted by the publisher for any consequence of its use. Publication thereof does not convey nor imply any license under patent- or other industrial or intellectual property rights. Data subject to change.

Date of release: July 14, 2015

www.philips.com/technology