Xitanium LED drivers – spot- and downlight SELV

Xitanium 75W SH 0.3-1A 110V I 230V

March 13, 2013



Enabling future-proof LED technology

Xitanium LED drivers are designed to operate LED solutions for general lighting applications. Reliability is enhanced by features that protect the connected LED module, e.g. hot wiring, reduced ripple current and thermal derating. Most drivers feature central DC operation. In the coming years LEDs will continue to increase in efficiency, creating challenges for OEMs. With Xitanium LED drivers, flexibility in luminaire design is assured thanks to an adjustable output current. Application-oriented operating windows offer stable lumen output and light quality levels that specifiers and architects demand. The adjustable output current also enables operation of various LED PCB solutions from different manufacturers.

Benefits

- High reliability underpinned by 5 year warranty
- Future-proof flexibility application-oriented operating windows enable LED generation and complexity management
- Compatibility can also be used for other manufacturers' modules or OEMs' own PCB designs

Product features

- Operating windows output current can be adjusted via the Philips MultiOne configurator ('TD' drivers) or with a resistor outside the driver
- Hot wiring, reduced ripple current and thermal derating for increased reliability
- Multiple versions DALI dimmable & programmable, trailing-edge dimmable, fixed-current/fixed-output trailing-edge dimmable, fixed-output, and fixed-current/fixed-output
- Power ratings: 12-110 W
- Choice of housing designs linear housing for tracks in '3 in 1' in design, conventional HID
 housings for down- and spotlighting, and SH housing for independent use with strain relief
 and loop through

Applications

• Retail

Electrical input data

Specification item	Value	Unit	Condition
Nominal input voltage	220240	V_{ac}	
Nominal input frequency	5060	Hz	
Nominal input current	0.37	Α	Input voltage 230 V _{ac} , full load
Nominal input power	83	W	Input voltage 230 V _{ac} , full load
Power factor	≥ 0.9		Input voltage 230 V _{ac} , full load
Total harmonic distortion	≤ 20	%	Input voltage 230 V _{ac} , full load
Efficiency	90	%	Input voltage 230 V _{ac} , full load, maximum output voltage
Nominal input voltage DC	186250	$V_{\sf dc}$	
Nominal input current DC	0.37	Α	Input voltage 230 V _{dc} , full load
Input voltage AC	202254	V_{ac}	Performance range
Input frequency AC	47.563	Hz	Maximum permissible range
Input voltage DC	168275	V_dc	Maximum permissible range





Electrical output data

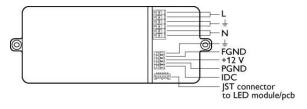
Specification item	Value	Unit	Condition
Regulation method	Constant Current		
Output voltage	55110	V_{dc}	
Output voltage max	120	V_{pk}	Peak voltage at open load
Output current	0.31	Α	Full output current setting
Output current tolerance	± 5	%	
Output current ripple	≤ 20	%	Ripple = peak / average
Output power	2175	W	Full output
Galvanic isolation	SELV		Lamp to mains

Electrical data controls input

Specification item	Value	Unit	Condition
Control method	Fixed		

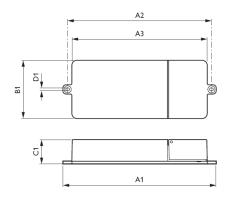
Wiring

Specification item	Value	Unit	Condition
Input wire cross-section	0.752.5	mm ²	WAGO804, solid wire
	1220	AWG	WAGO804, solid wire
Input wire strip length	1011	mm	
Output wire cross-section	0.080.33	mm ²	JST, solid wire
	2228	AWG	JST, solid wire
Output wire strip length	0	mm	
Maximum cable length	600	mm	Total length of wiring including LED module, one way



Dimensions and weight

Specification item	Value	Unit	Condition	
Length (A1)	219	mm		
Width (B1)	83	mm		
Height (C1)	35	mm		
Fixing hole diameter (D1)	4.1	mm		
Fixing hole distance (A2)	206	mm		
Weight	340	gram		



Operational temperatures and humidity

Specification item	Value	Unit	Condition
Ambient temperature	-20+50	°C	
Tcase-max	75	°C	Maximum temperature measured at T _c -point
			(lifetime reduced by 50%)
Tcase-life	65	°C	Measured at Tc-point
Maximum housing temperature	110	°C	In case of a failure
Relative humidity	1090	%	Non-condensing

Storage temperature and humidity

Specification item	Value	Unit	Condition
Ambient temperature	-25+85	°C	
Relative humidity	595	%	Non-condensing

Lifetime

Specification item	Value	Unit	Condition
Driver lifetime	50,000	hours	Measured temperature at T_c -point is T_{case} -life.
			Maximum failures = 10%

Features

Specification item	Value	Unit	Condition
Open load protection	Yes		Automatic recovering
Short circuit protection	Yes		Automatic recovering
Over power protection	Yes		Automatic recovering
Hot wiring	Yes		
Suitable for fixtures with protection class	II		Refer to Design-In Guide for details
Set output current	Rset2	See Design-in guide.	
		Default output current: 0.7 A	A
LED module temperature derating	Yes		
Constant Lumen Over Lifetime	No		
DCemDim	No		

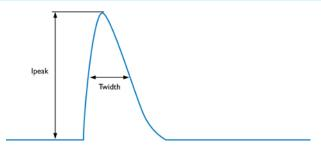
Certificates and standards

Specification item	Value	Unit	Condition
Approval marks	ENEC / CE		
Ingress Protection classification	20		

Additional information

Inrush current

Specification item	Value	Unit	Condition
Inrush current I _{peak}	32	Α	Input voltage 230V
Inrush current T _{width}	300	μs	Input voltage 230V, measured at 50% I _{peak}
Drivers / MCB 16A type B	≤ 12	pcs	



Earth leakage current

Specification item	Value	Unit	Condition
Earth leakage current	0.7	mApk	LED module contribution not included

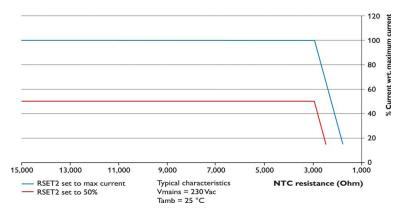
Mains input surge capability

Specification item	V alue	Unit	Condition	
Surge capability (L-N)	1	kV		
Surge capability (L/N-Ground)	2	kV		

NTC thermistor

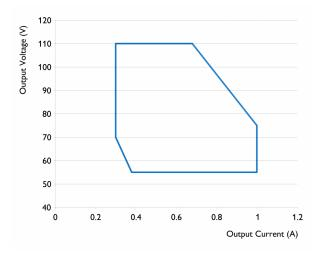
Specification item	Value	Unit	Condition
Advised NTC type	Vishay 15kOhm±2%NTC	238161554153	
	Murata NCP15XW153E03RC	NCP15XW153E03RC	With 390Ω in series
NTC resistance threshold	2966	Ω	Start limiting output current
Corresponding temperature	70	°C	With advised type 238161554153

NTC resistance versus output current

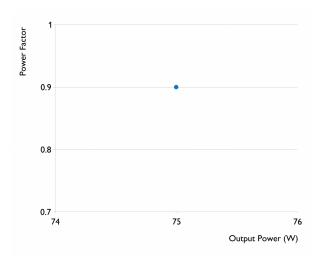


Graphs

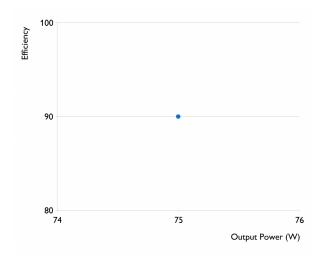
Operating window



Power factor versus output power



Efficiency versus output power



Logistical data

Specification item	Value
Product name	Xitanium 75W SH 0.3-1A 110V I 230V
Order code	871829167625600
Logistic code 12NC	9290 008 53803
EAN3	8718291676263
Pieces per box	6



©2013 Koninklijke Philips Electronics N.V.

All rights reserved. Reproduction in whole or in part is prohibited without the prior written consent of the copyright owner. The information presented in this document does not form part of any quotation or contract, is believed to be accurate and reliable and may be changed without notice. No liability will be accepted by the publisher for any consequence of its use. Publication thereof does not convey nor imply any license under patent- or other industrial or intellectual property rights. Data subject to change.

Date of release: March 13, 2013